

Evaluation of the use of fresh water by four Egyptian farms applying integrated aquaculture - agriculture

Dr. Mened Nasr Alls Dr. Disis Kenner Garral Fl.Mage Intcolm Beveritte or G.M. Van der Header

#### Study Report



**Integrated Agriculture and Aquaculture** (IAA) Systems for Food Security

> Ahmed Nasr-Allah PhD **WorldFish Country Director - Egypt**

## **ICIMMYT**.

International Maize and Wheat Improvement Center



RESEARCH PROGRAM ON Fish



# Integration Advantages

- Efficient use of resources.
- Increase income & job creation in rural areas.
- Afford animal protein food for local society.
- Protect the environment




## Integrated agriculture-aquaculture FAO 407

- Integrated Farming Systems
- Animal-Fish Systems
- <u>Rice-Fish Systems</u>
- Fish Feeding and Management



## Driver for system development

Population by region



Note: Regions follow United Nations definitions and may differ from other Pew Research Center reports. Source: United Nations, Department of Economic and Social Affairs, Population Division, "World Population Prospects 2019."

PEW RESEARCH CENTER

#### World Population GIF

Source: Pew Research https://www.pewresearch.org/



#### **Freshwater availability** Guilherme, et al., (2021).

Projected water availability in 2050









# water availability

planet is becoming increasingly water stressed – 10% increase in demand 2000-2010

e.g. Egypt

agriculture uses 86% available freshwater

population growth 2% p a

```
increasing wealth (GDP 7% pa)
```

increasing upstream intervention

increasing pollution

climate change

for water decreasing supplies of water/declining water

quality

increasing demand

how to best use water for human well-being without unacceptable adverse impacts on the environment?





## **Integration in Old Land**

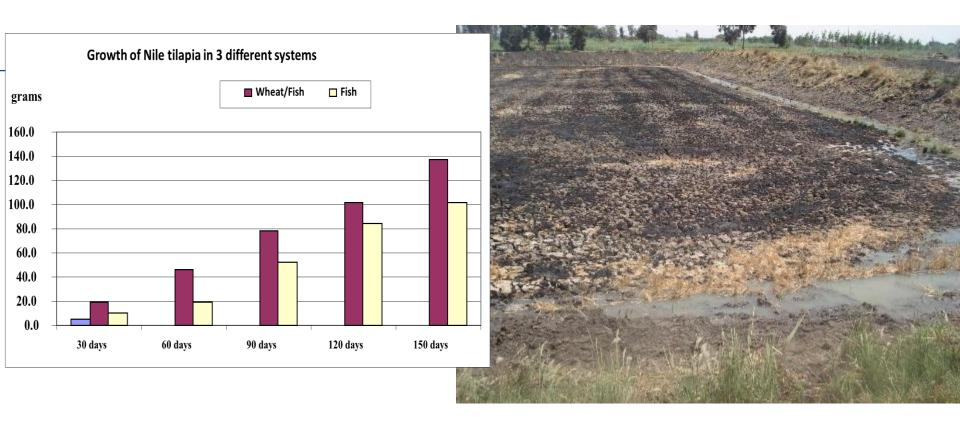


## Fish&wheat systems, Nile Delta



#### 9

#### **Fish and Wheat Rotation**



	Fish	wheat\Fish
Tilapia	1238.5	2331.5
Other fish spp.	455.6	365.2
Fingerlings	396	113
Total	2090.1	2809.7



Animal Fish System



#### **Indoor Integration** Aquaponic



## Integrated Farming Systems

# **Outdoor Integration**

#### Use of fish farm effluent in Irrigating crops

 For the production of Kg (marketable size) Salmon and Trout, that added 10-23 gm phosphorus, 60-100 g Nitrogen and 750 g organic carbon.

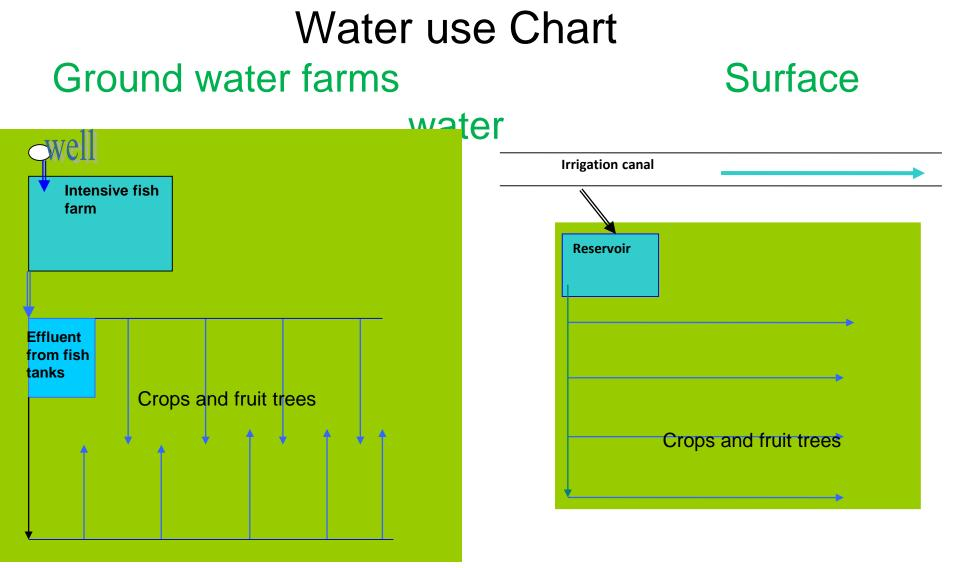
- 2-3% of the feed converted to ammonia, while FCR in intensive farms is 2:1, then quantity of Nitrogen released for the production of each ton (Tilapia) is
- 40-60 kg (Mean 50 kg).





# Water source

- الرى من الابار الجوفية
  (ground water)
- الرى بماء النيل (خز انات المياه) (water reservoir)
  - الرى بمياه الابار ومياه النيل (Mixed water)





# **Integration in Old lands**





## **Integration in Old lands**











#### Small to Medium size Integration Desert Farming







## **Integrated farm in Menyia**





CGIAR





## Integration in Medium and large size farm







#### Evaluation of efficient use of fresh water - application of integrated aquaculture agriculture practices (2010 study)

		1	·	
Farm Number	1	2	3	4
	Ground water 25oC, fresh, 70 m deep well	Ground water 25°C, fresh, 80-m deep well	Canal	Canal
Water source for crops	Fish pond effluent splus canal	Fish Farm effluent	Fish Culture Reservoir	Fish Culture Reservoir
Crops			R 1	
1	Mango	Mango	Mango	Banana
2	Banana	Alfa Alfa	Orange	Iychees (Bashmelaa)
3	Vegatable (peper, curcumber) & flowers		R 4	Mandarin (Kaka
4	Orange		Mango	Orange
5			Orange	Under preparatio
6			Grapes	
7			Vegatables	







Ministry of Economic Affairs. Agriculture and Innovation

#### **2**2/8/2022

#### **Quantify Changes in Water Nutrients**

	Farm 1			Farm 2				Farm 3			Farm 4		
	TN	Av P	к	ΤN	Av P	к		ΤN	Av P	к	TN	Av P	к
Source average, mg/l	0.5	0.128	7	2.52	0.07	6.5		2.77	0.09	8.03	0.9		9.87
Drain Average, mg/l	2.48	0.08	8.77	4.43	0.123	8.9		2.75	0.056	6.3	1.6		17.4
difference	1.98	-0.005	1.77	2.11	0.05	2.4		-0.02	-0.04	-1.7	0.7		7.53
Volum m3 / day	1070			320			5104				739	0	
Fertilizer /Day (kg)	2.12	-0.01	1.89	0.68	0.02	0.77		-0.10	-0.20	-8.68	5.1	7	55.65



Ministry of Economic Affairs, Agriculture and Innovation

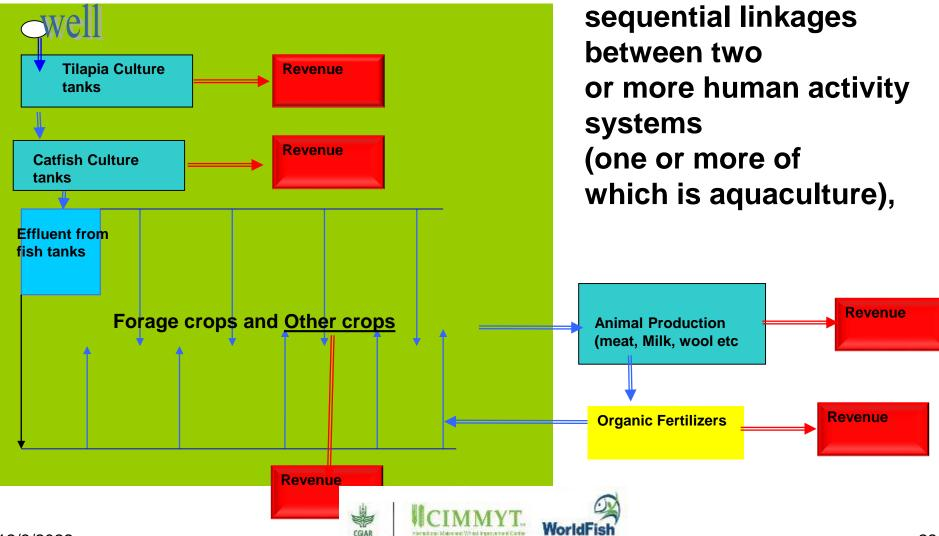
WorldFish

people - science - environment - partners



## **Integrated A-A Output**

people · science · environment · partners



#### Partial Budget for small scale unit (2015

	Partial Budget						
Item	Unit	Quant	Value (EGP)	Total			
Fish sales	Kg	2,240	14	31,360			
Fertilizers saving	???						
Gross revenue				31,360			
Production input							
Fry	1000	8	90	720			
feed	t	3	5,000	15,000			
Other feed	t	0.5	4000	2000			
Harvest day	Man/day	10	100	1,000			
Fuel cost for additional pump	Sum	1	1,000	1,000			
Total operational input				19,720			
Net revenue				11,640			



#### Integration in Old lands Sustainable use of resources



	Parameters									
-			DO	NH4	No3					
Source	Temp	рН	( <b>mg/l</b> )	( <b>mg/l</b> )	(mg/l)					
Site 1										
Inlet	24.9	8.24	5.83	<mark>0.12</mark>	0.28					
Pond	26.6	8.17	5.46	0.42	0.21					
Outlet	24.7	7.81	4.43	<mark>0.16</mark>	0.21					
Site 2										
Inlet	28.7	7.6	6.0	<mark>0.11</mark>	-					
Pond	28.6	7.7	6.2	0.12	-					
Outlet	28.8	7.5	3.6	<mark>0.15</mark>	-					

Practices and resource use efficiency of Egyptian farms applying aquacultureagriculture integration. WAS 2018. France.





- IAA enable maximize water use efficiency and contributes for food security and increase farm income
- Research and Development area for successful Integrated A-A systems
  - 1. Nutrient flow from fish system to crop system, & Nutrient required for crop.
  - 2. Standardise water exchange in fish system and requirements for crop systems.
  - 3. Efficiency of water filtration system to avoid clogging of drip irrigation system.
  - 4. Lake of knowledge of BMP for IAA.





#### **Thank You**





